

# 10.4 Multi-Color LCD RADAR MODEL 1835/1935/1945



# Bringing a New Level of Quality, Operability, and Reliability into Marine Radar.

Furuno's new Radar series, 1835/1935/1945, is a high contrast 10.4" color LCD radar designed for a wide range of vessels including pleasure craft, fishing boats and work boats.

These new Radars offer crystal clear target presentation with automatic Gain, Sea and Rain controls to deliver a noise-free Radar presentation. It features superb detection of even small targets both at short and long ranges. It also incorporates new display modes (ex. True View Mode, Full Screen Mode) which will assist with safe navigation. The 1835/1935/1945 series allows you to see far away objects before they are visible and allows you to see in the dark, fog or during periods of obstructed visibility in any weather condition.

These Radars can be inter-connected with other navigation equipment, chart plotters and sounders, through Furuno's programmable NMEA 0183 interface, which affords operators the ability to expand their boat's system as needed.






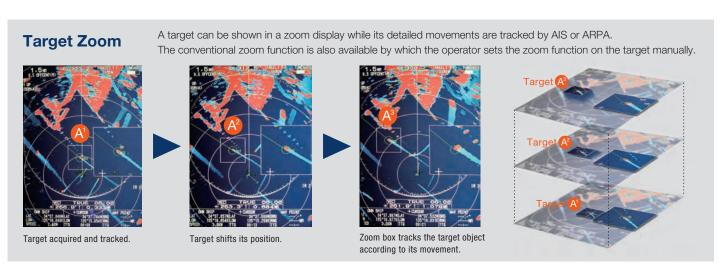
- Easy-to-install 10.4" portrait color LCD (350 cd) display
- ▶ Bonded LCD provides clear view in all weather conditions
- ► Stable AIS/ARPA target-tracking with zoom display function
- ► Full Screen Mode lets operators observe a wider range around the vessel
- ► Enhanced auto tuning/gain/anti-clutter controls
- ▶ Echoes in yellow, green, orange or multiple colors

# AIS / ARPA Display\*

Up to 100 AIS and 10 ARPA targets can be tracked and overlaid on the Radar screen to assist the operator in tracking vessel movements. Since AIS works by a VHF transceiver system, a variety of navigational information such as vessel name, speed, ROT, draft, and the destination of the selected targets can be included in real time. Unlike ARPA targets, AIS targets are visible even if they are located behind large ships or islands.

### \*Optional supply required



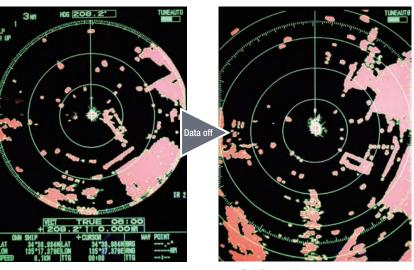


# **Full Screen Mode**

With Full Screen Mode, the entire screen is filled with an echo image. Full-screen echo presentation capability allows the operator to observe a wider overview of the surrounding area.



Full screen mode

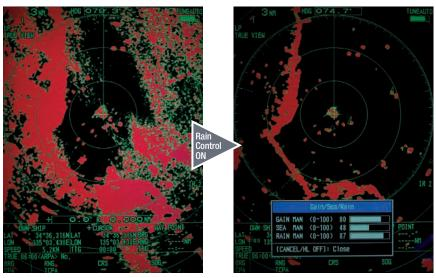


nal mode Full Screen Mode with no NAV data

There is also an option to clear the navigation data on the Radar display. Individual navigation data can be easily toggled ON or OFF in the dedicated menu.

# **Anti-Clutter Controls**

Adding to the enhanced auto clutter controls, dedicated rotary knobs are provided for the suppression of unwanted echoes from sea clutter, rain and other forms of precipitation. Anti-clutter settings can be adjusted manually to remove sea and rain clutter from the Radar screen to gain a clearer view of Radar targets.





Featuring dedicated rotary knobs to adjust GAIN/STC/FTC for straightforward operation.

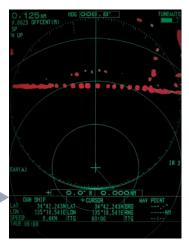
Rain disturbs target recognition on the Radar screen.

# **Short Range Target Discrimination**

With its advanced signal processing technology, the 1835/1935/1945 series demonstrates substantial increases in target detection, particularly in close range. As shown in the pictures on the right, the Radar clearly displays thin piers from a very short distance.

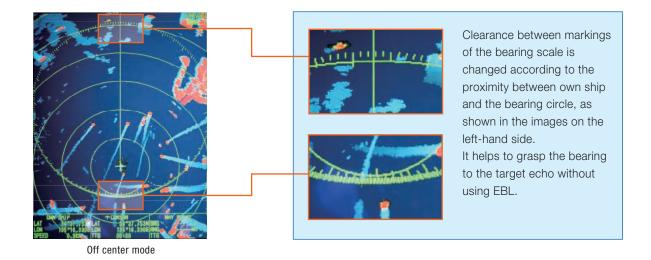


Thin piers standing in front of a beach.



# **Off Center Mode**

With a push of the "OFF CENTER" button, own ship position is shifted to a pre-registered point on the screen. This allows the operator to focus on a specific area ahead of or around the vessel without losing track of the position.





FCV-295

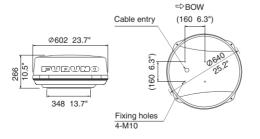
# 10.4 Multi-Color LCD RADAR MODEL 1835/1935/1945

# Display Unit RDP-152 5.4 kg 11.9 lb 323 12.7" 310 12.2" 62 2.4" 169 6.7" 1.0"

# **Antenna Unit** RSB-0071

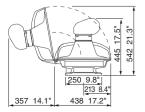
8 kg 17.6 lb

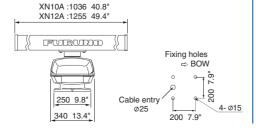




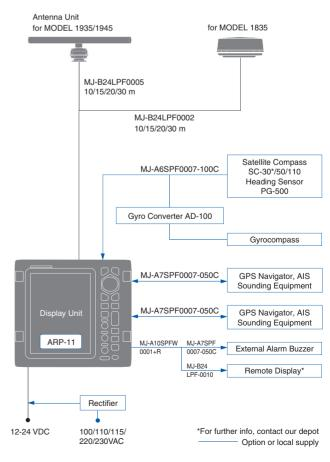
## **Antenna Unit**

XN10A: 22 kg 48.5 lb XN12A: 25 kg 55.1 lb





### **INTERCONNECTION DIAGRAM**



# 10.4 Multi-Color LCD RADAR MODEL 1835/1935/1945

# SPECIFICATIONS OF MODEL 1835/1935/1945

# **ANTENNA RADIATOR**

Type

**MODEL 1835** Printed array

MODEL 1935/1945 Slotted waveguide array

Length and Rotation Speed

Radome 60 cm (ANT9210) 24 RPM **MODEL 1835 MODEL 1935** Open 100 cm (XN10A) 24 or 48 RPM **MODEL 1945** Open 120 cm (XN12A) 24 or 48 RPM

Wind Load (for MODEL 1935/1945)

24 RPM 100 kn relative wind 48 RPM 70 kn relative wind

Beamwidth

ANT9210: Hor. 4.0°, Vert. 20° Hor. 2.4°, Vert. 22° XN10A: XN12A: Hor. 1.9°, Vert. 22°

**RF TRANSCEIVER** 

Frequency 9410 ± 30 MHz (X-band)

**Output Power** 

MODEL 1835/1935 4 kW **MODEL 1945** 6 kW

**DISPLAY** 

Screen Size 10.4" color LCD **Pixel Number** 640 (H) x 480 (V), VGA

**Effective Diameter** 158 mm **Echo Colors** 32 levels

**Display Modes** Head-up, Course-up\*, North-up\*,

True view\*, True motion\*7 \* Heading data required

\*\* Heading and position data required

Range Units nm, sm, km

Range Scales and Range Ring Intervals (nm)

1/16, 1/8, 1/4, 1/2, 3/4, 1, 1.5, 1.6, 2, 3, Range: 3.2, 4, 6, 8, 12, 16, 24, 32, 36, 48\*, 64\*\*

1/32, 1/16, 1/8, 1/4, 1/2, 0.8, 1, 2, 3, 4, Rings:

6, 8, 12\*, 16\*\*

\* For MODEL 1935/1945 \*\* For MODEL 1945

Minimum Range Range Discrimination 25 m

**Echo Trails** 

Nishinomiya, Hyogo, Japan Phone: +81 (0)798 65-2111

Fax: +81 (0)798 65-4200 66-4622

**FURUNO U.S.A., INC.** 

Type True or relative trails

15, 30 sec., 1, 3, 6, 15, 30 min., Trail Length:

or continuous Trail

Trail Width: Narrow, Normal

Plotting Facilities (Required optional board ARP-11)

Acquisition: Auto, Manual Number of targets: 10 targets max

Bordeaux-Mérignac, Franc Phone: +33 5 56 13 48 00 Fax: +33 5 56 13 48 01

**FURUNO ESPAÑA S.A.** 

Madrid, Spain Phone: +34 91-725-90-88 Fax: +34 91-725-98-97

Hvidovre, Denmark Phone: +45 36 77 45 00 Fax: +45 36 77 45 01

FURUNO ELECTRIC CO., LTD. FURUNO FRANCE S.A.S. FURUNO NORGE A/S

Ålesund, Norway Phone: +47 70 102950 Fax: +47 70 102951

**FURUNO SVERIGE AB** Västra Frölunda, Swede Phone: +46 31-7098940 Fax: +46 31-497093

Espoo, Finland Phone: +358 9 4355 670 Fax: +358 9 4355 6710

Output IEC 61162 NMEA0183 Ver. 1.5/2.0/3.0

AIS Functions (Data input from AIS is required)

Symbols: Sleeping, Activated, Dangerous, Selected, Lost targets

**ENVIRONMENT** 

**Temperature** 

**INTERFACE** 

Input

Antenna Unit: -25°C to +55°C (-13°F to +131°F) -15°C to +55°C (5°F to +131°F) Display Unit:

Waterproofing

Antenna Unit: IEC60529 IP26 Display Unit: IEC60529 IP55

Number of targets: 100 targets max.

**POWER SUPPLY** 

**MODEL 1835** 12-24 VDC: 4.1-2.0 A

**MODEL 1935** 12-24 VDC: 6.8-3.3 A for 24 rpm

8.2-3.8 A for 48 rpm

AD-10 or IEC 61162 NMEA0183 Ver. 1.5/2.0/3.0

**MODEL 1945** 12-24 VDC: 7.3-3.5 A for 24 rpm

8.8-4.1 A for 48 rpm

**EQUIPMENT LIST** 

Standard

1. Display Unit 1 unit 2. Antenna Unit (Specify when ordering) 1 unit

3. Antenna Cable

**MODEL 1835** 10, 15, 20 or 30 m 1 pc 10, 15, 20 or 30 m 1 pc MODEL 1935/1945

4. Power Cable 5 m 1 pc.

5. Installation materials and spare parts 1 set

Option

1. Auto Plotter ARP-11

2. Rectifier

**MODEL 1835** PR-62 MODEL 1935/1945 RU-3423 3. External Alarm Buzzer OP03-21

4. Interface Cable

10, 20, or 30 m MJ-B24LPF0010

MJ-A7SPF0007-050C 5 m MJ-A6SPF0007-100C 10 m MJ-A10SPFW0001+R 0.2 m 5. Antenna Bracket (for MODEL 1835) OP03-92

> TRADEMARK REGISTERED SPECIFICATIONS SUBJECT TO CHANGE WITHOUT NOTICE

> > PRINTED WITH SOY INK

09033U Printed in Japan Catalogue No. R-196



Gdynia, Poland Phone: +48 58 669 02 20

Fax: +48 58 669 02 21

FURUNO POLSKA Sp. Z o.o.