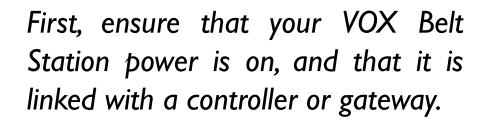


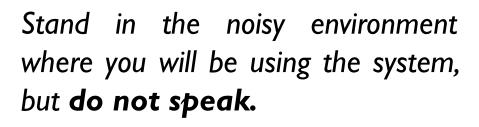
VOX BELT STATIONS
U9910-BSW & U9911-BSC
VOX ADJUSTMENTS

David Clark















Turn the VOX control full counter-clockwise.



You will hear a continuous tone.



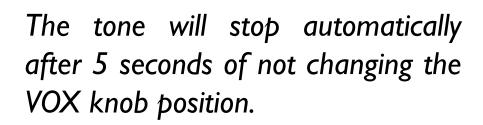


While continuing not to speak, slowly turn the VOX knob clockwise until the tone stops.



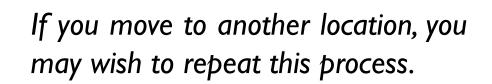
VOX is now optimally set for your environment.

















VOX SUMMARY

Full clockwise rotation will completely turn off the microphone



VOX CONTROL

Turn clockwise for higher noise environments





VOX SUMMARY

Full counter-clockwise rotation will completely open the mic line ("hot-mic")



VOX CONTROL

Turn counter-clockwise for lower noise environments

