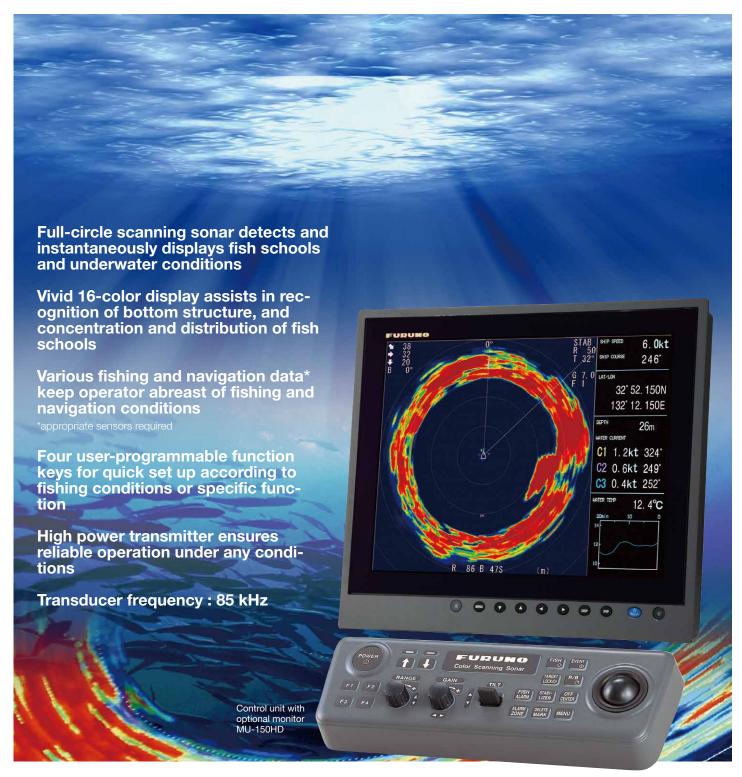


# SCANNING SONAR C5H-8L



# A compact, high frequency sonar with revolutionary discrimination between bottom fish and seabed

The FURUNO CSH-8L is a full-circle scanning sonar that rapidly detects and displays individual fish, fish schools and changing underwater conditions. Fish distribution and seabed conditions in 360 degrees around your vessel are shown in 16 colors.


The CSH-8L is an 85 kHz high frequency sonar, which makes it ideal for searching near the vessel or in shallow water because the beam width is narrow and target definition is greatly improved. Fish and bottom echoes are clearly separated and bait fish are more easily seen. Automatic tilt scanning is a standard feature, making the CSH-8L suitable for

both midwater trawlers and purse seiners.

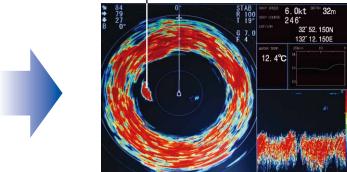
The CSH-8L is provided in a BlackBox configuration for a space saving and flexible installation. It consists of a compact hull unit, transceiver unit and processor unit. A variety of monitors are available considering the installation space and necessary size for operation. FURUNO's MU-display series monitors are specially designed to meet the requirement from marine professionals around the world. For a remote station, a second display and remote control can be simply plugged into the processor unit.

# What is a Scanning Sonar?

The transducer of a scanning sonar consists of many elements to transmit the echo in all directions simultaneously without rotating the transducer. The echo is redrawn on the display instantaneously according to the latest feedback from the transducer. Thus a sonar that can scan quickly will greatly improve the fishing operation especially for searching/following the fast swimming fish.

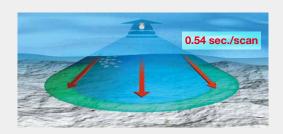


Detection image of scanning sonar



Fish echo displayed on CSH-8

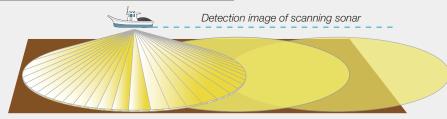
## Extremely Quick Scanning Speed



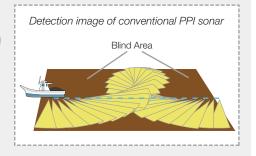
The CSH-8L completes 0.54 second/scan while the conventional PPI sonar\*1 takes 32 seconds to train full circle under the same range/conditions\*2. About 60 times more information are provided than PPI sonar. Fast scanning lessens the chance of missing a small change in the current situation. This is especially helpful when range and tilt require frequent adjustment while fishing, offering no frustration on redrawing time.

- \*1 CH-250 PPI sonar, training at 6° steps.
- \*2 Based on 400 m range in combination display mode.

# No Blind Area

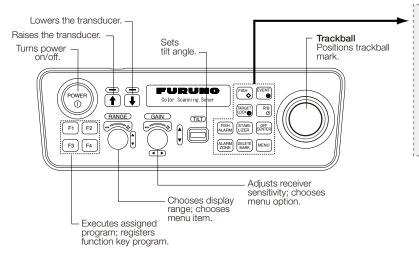


Scanning Sonar shows the actual situation 360 degrees around the vessel, and will give all the necessary information as needed. No more blind areas to consider, allowing the operator to concentrate on the tilt, range, fishing area, etc.



# Easy-to-Use Controls

The control unit of CSH-8L combines ergonomics and functions in a user-friendly manner. All controls quickly respond to the operator's command and the associated reaction can be seen on the screen immediately. Four user-defined functions can be assigned to Function keys (F1 to F4), providing for rapid setup and operation.



FISH: EVENT: TARGET LOCK: R/B:

FISH ALARM: STABILIZER:

OFF CENTER: ALARM ZONE: DELETE MARK: MENU: Inscribes fish mark.
Inscribes event mark.

Inscribes event mark.

Tracks trackball-selected position.

Displays range and bearing marks. Turns fish alarm on/off.

Compensates for affects of ship's pitching and rolling.

(Requires Motion Sensor MS-100.)

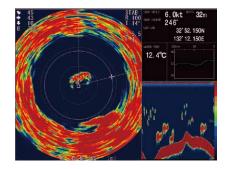
Shifts the display.
Sets fish alarm zone.
Deletes selected mark.
Opens/closes menu

The optional remote controller provides armchair control of the tilt, range and gain.



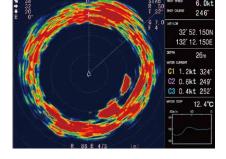
# Selectable User-Friendly Operating Modes

There are three basic operating modes: normal sonar display (single scan), Echo sounder combination (single scan and echo sounder) and Audio combination (single scan and audio pictures).



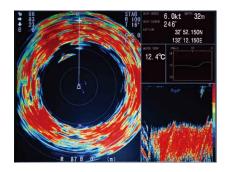
#### Sonar + echo sounder\*

The sonar picture appears on the left and the signal fed from the echosounder at the lower right side of the screen. This mode is suitable for judging fish school concentration.



## Sonar Display

Navigation data can be displayed in the text window, with connection of appropriate sensors. This mode is useful for detecting and tracking fish schools.



#### Sonar + Audio

Sonar picture appears on the left and the audio display at the lower right side of the screen. This mode is useful analyzing echoes in a desired area.





#### PROCESSOR UNIT

Display Mode Single scan, Echo sounder combination\* (single

scan and echo sounder), Audio combination

(single scan and audio pictures) \*Echo sounder/Fish finder required Scan/echo: 16 colors, mark: 1 color

Own ship's track, Heading line, Direction/ distance, Fish school, Event, Target lock

#### TRANSCEIVER UNIT

Colors

Mark

Sonar Frequency 85 kHz

Range Scales 50, 85, 100, 150, 200, 250, 300, 350, 400, 450,

500, 600, 800, 1000, 1200, 1600 m 0.5 to 20 ms (depending on range scales) 18 Kn max (raise/lower operation up to 16 Kn)

Manual control: 0° to 55° in 1° steps Automatic tilt scan: 4° to 52°

Sector: 20°, 40°, 80° and 120° selectable Audio Search

Audio Output: 2 W, Frequency, 1 kHz

**INTERFACE** 

Pulselength

Ship Speed

Tilt

Input Data NMEA 0183 Ver1.5/2.0/2.2

GGA, RMC, GLL, VHW, VTG, HDG, HDM, HDT, DPT, DBT, DBS, CUR, VDR, GLC, GTD, MTW,

Log, E/S, KP Speed log pulse (contact signal): 200/400 pulse/NM

Sonde, E/S signal: VI-1100A applicable External KP: Current loop, 0 to 12V

NMEA 0183 Ver1.5/2.0/2.2 **Output Data** 

Video Signal Output

Method RGB analog, separated synchronization, XGA (VESA)

Resolution 1024 x 768, 65.0 MHz clock

#### **POWER SUPPLY**

100/115/200/220/240 VAC. (Standard supply)

50-60 Hz, 0.4 kVA (Raise 1 kVA) 24 VDC (with optional DC-AC inverter)

#### **EQUIPMENT LISTS**

#### **Standard Supply**

- 1. Processor Unit CSH-5210
- 2. Control Unit CSH-5211
- 3. Transceiver Unit CSH-8030-8L
- 4. Hull Unit 400 mm or 600 mm travel
- 5. Installation Materials.

Accessories and Spare Parts NOTE: Display Unit is not supplied as standard.

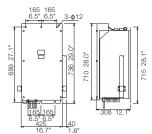
#### **Optional Supply**

- 1. DC-AC Inverter TR-2451
- 2. E/S Interface Unit VI-1100A
- 3. Retractable Tank OP10-5
- 4. Speaker SEM-21Q
- 5. Transducer Cable Extension Kit
- 6. Motion Sensor MS-100
- 7. Remote Controller CSH-7040

#### **Dimentions**

#### **Transceiver Unit** CSH-8030-8L

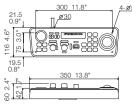
37 kg 81.6 lb



# **Control Unit**

#### CSH-5211

3.5 kg 7.7 lb



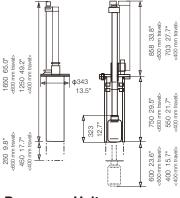
#### **Hull Unit**

CSH-8040 (600 mm travel)

82 kg 180.8 lb

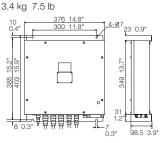
#### **CSH-8041** (400 mm travel)

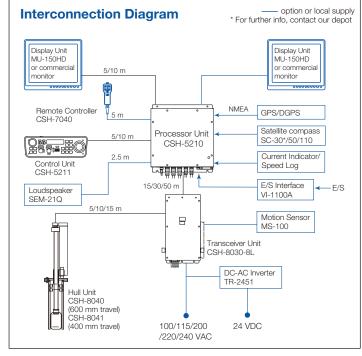
81 kg 178.6 lb



# **Processor Unit**

#### CSH-5210





SPECIFICATIONS SUBJECT TO CHANGE WITHOUT NOTICE

All brand and product names are registered trademarks, trademarks or service marks of their respective holders

FURUNO ELECTRIC CO., LTD. FURUNO ESPAÑA S.A. Nishinomiya, Hyogo, Japan www.furuno.co.jp **FURUNO U.S.A., INC.** Camas, Washington, U.S.A. **FURUNO (UK) LIMITED FURUNO FRANCE S.A.S.** 

Bordeaux-Mérignac, France www.furuno.fr

Madrid, Spain www.furuno.es

**FURUNO DANMARK AS** vidovre, Denmark ww.furuno.dk

**FURUNO NORGE A/S FURUNO SVERIGE AB** 

/ästra Frölunda, Sv www.furuno.se

**FURUNO FINLAND OY** Espoo, Finland www.furuno.fi FURUNO POLSKA Sp. Z o.o. Gdynia, Poland www.furuno.pl **FURUNO EURUS LLC** St. Petersburg, Russian Federation www.furuno.com.ru

**FURUNO DEUTSCHLAND GmbH** Rellingen, Germany www.furuno.de **FURUNO HELLAS S.A.** 

**RICO (PTE) LTD** Singapore www.rico.com.sg

11091SS Printed in Japan Catalogue No. E-406a

